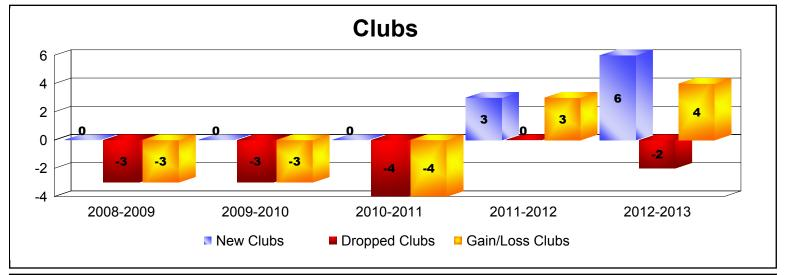
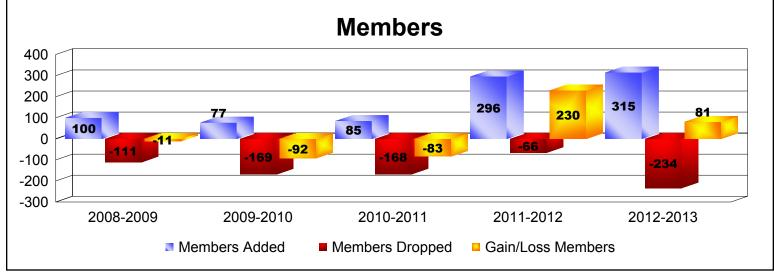
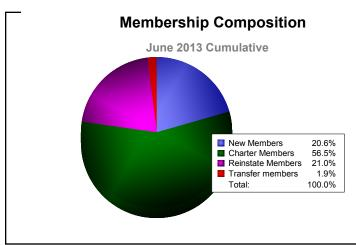
District D 6

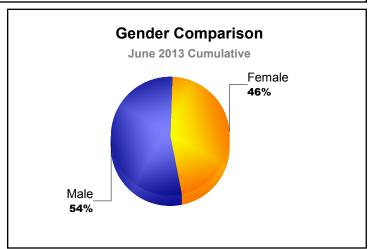
As of June 2013 Cumulative

Year	New Clubs	Dropped Clubs	Gain/ Loss Clubs	New Members	Charter Members	Reinstate Members	Transfer Members	Total Member Added	Total Members Dropped	Gain/ Loss Members
2008-2009	0	-3	-3	85	0	14	1	100	-111	-11
2009-2010	0	-3	-3	66	0	11	0	77	-169	-92
2010-2011	0	-4	-4	38	0	47	0	85	-168	-83
2011-2012	3	0	3	138	85	70	3	296	-66	230
2012-2013	6	-2	4	65	178	66	6	315	-234	81
Average	2	-2	-1	78	53	42	2	175	-150	25









MBR0065 Page 1 of 1 9/12/2013 11:21:37AM